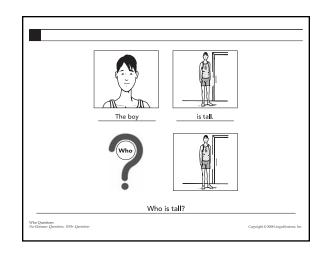
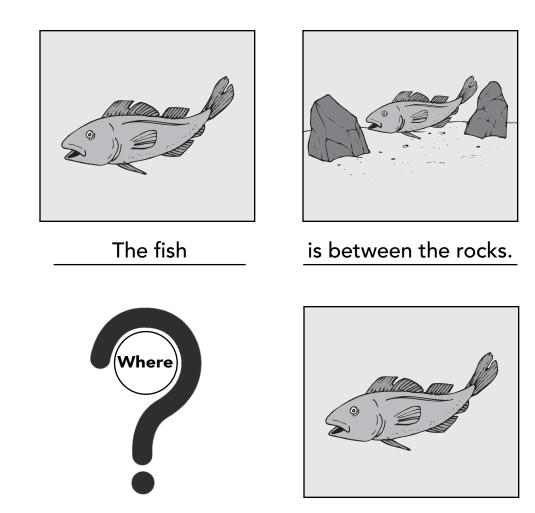
## Who Questions

- 1. Who is happy?
- 2. Who is muddy?
- 3. Who is proud?
- 4. Who is wet?
- 5. Who is sleeping?
- 6. Who is clapping?
- 7. Who can hop?
- 8. Who may have some water?
- 9. Who will kick the soccer ball?
- 10. Who will pass out the test?
- 11. Who will open the gate?
- 12. Who can lift the heavy box?
- 13. Who can reach the top shelf?
- 14. Who is sitting in the rocking chair?
- 15. Who is knocking on the door?
- 16. Who is looking for the Frisbee?
- 17. Who is standing behind the fence?
- 18. Who is dancing on the stage?
- 19. Who will rest on the grass?
- 20. Who will march on the field?

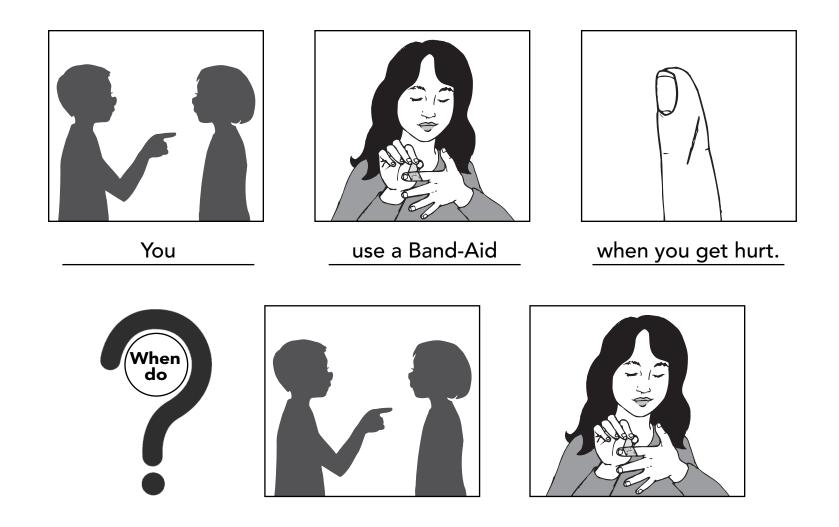



Modeling Script:

- 1. Look at the pictures at the top of the page. Let's point to the pictures and tell what is happening. **The boy is tall.**
- 2. Now look at the pictures at the bottom of the page. When you see this big question mark, you start with the question word inside the circle. This word is **who**.
- 3. Now let's ask the whole question while we point to each picture. **Who is tall?**
- 4. Now let's write the words under each picture. Remember, a written question ends with a question mark.





Where Questions No-Glamour Question Structure: Wh- Questions











## Wrap-Up, continued

Ask four questions about this picture. Begin your questions with the question words listed.



If you knock over the pins, you will win a prize.

What

How

Who

## Where

No-Glamour Question Structure: Wh-Questions